

# **Roca installation systems**

#### Introduction

Installation systems are a fundamental part of the bathroom. Roca installation systems offer an affordable solution when a practical, hygienic and modern bathroom design is called for. A wide range of different installation options are available, allowing easy install of wall-hung and back-to-wall WCs along with bidets and basins.

Compact and low height solutions are available to suit all bathroom spaces. Finish the look from a choice of various different operating panels, including two new electronic options which can be programmed as per your requirement.

With a choice of twenty-five wall-hung and seventeen back-to-wall WCs to choose from there is a wide variety of styles from modern to traditional available. New to the collection is In-Wash® Inspira our first innovative Smart WC.

#### What is an installation system?

An installation system is a concealed cistern which is installed behind the wall and hidden away from the visual eye after installation. The use of an installation system will transform the look of any bathroom space, modernising rooms and visually enlarging spaces by removing the use of a traditional ceramic cistern.

#### How does an installation system work?

Installation systems work exactly the same as traditional ceramic cisterns, the operating panel flushes the WC with the press of a button. An installation system gives you the option to personalise the look of your WC with the choice of different operating panel designs available in various different colour finishes.

# How are installation systems maintained after installation?

The operating panels which operate the flush of the WC can be easily unclipped which allows access to the cistern internals to carry out general maintenance required.

All Roca installation systems offer a 5 year guarantee on the cistern\* and a 10 year guarantee on the frame.

Roca withhold the right to withdraw products and amend prices at any time, prices inclusive of VAT are listed within brackets (). Images featured are for illustrative purposes only. For full technical specifications please visit our website www.uk.roca.com to download technical drawings, view installation videos and installation manuals. Dimensions are in mm, due to manufacturing processes all dimensions are approximate.

Roca Ltd. has made every effort to ensure that the information provided within this brochure is accurate, however Roca Ltd. cannot guarantee this and accepts no liability for any information printed within this brochure.



<sup>\*</sup> Including concealed cistern internals, excluding diaphram washer.

# **Designing your bathroom**

Choosing your WC, installation system and operating panel

## Use these three easy steps to design your new WC

## #1 Choose your WC

pg. 4-13



Wall-hung or back-to-wall (floor-standing) options are fully compatible with Roca's installation systems, choose your WC depending on your style and desired finished look.

# #2 Choose your installation system

pg. 14-21



There are various different installation systems available suiting wall-hung or back-to-wall WCs. When you have chosen your WC, choose an installation system which best suits your bathroom space, there are standard, compact and under-window solutions available suiting any bathroom installation.

## #3 Choose your operating panel

pg. 22-26





Finish the look of your bathroom with the operating panel, the final visible component after installation. Choose a traditional push-button operating panel or a new electronic operating panel which can be programmed to flush automatically after using the WC.

# **#1 Choose your WC**

Wall-hung options

Modernise bathroom spaces with the addition of a wall-hung WC pan. Fully compatible with Roca's installation systems, the pans are safely secured to a robust steel frame which is installed behind the wall.







# Back-to-wall options

Floor-standing WC pans offer a seamless finished look to any bathroom space thanks to the concealed cistern which is installed behind the wall, hidden away from the visual eye.







# Wall-hung WCs

# New products

New wall-hung WCs have been added to the Debba bathroom range.

#### **ECO WCs**

With water-saving in mind the new Debba WCs can be flushed at 4.5/3 litres, saving water and reducing annual household utility bills.







#### Rimless

The new generation of Roca rimless toilets represents the best in innovative design and new flushing technology.

Rimless WCs have been extended into the Debba, Nexo and The Gap ranges.

#### Easy to clean

The removal of the rim simplifies the design offering a smooth surface which is easier to clean.

#### Optimal flushing

The distributor flushes the water around the pan providing a thorough flush which exceeds European standards.

#### Hygienic solution

Bacteria growth is discouraged thanks to the removal of the rim from the design.















**Nexo Rimless** 

Note: WC height dimensions state the recommended installation height. Where applicable, height dimensions for the WC pans do not include the seat dimensions. Due to manufacturing processes all dimensions are approximate. Dimensions in mm.

#### Rimless wall-hung WCs

#### The Gap Rimless

**Debba Rimless** 

N



34647L000 WC pan £283.22 (£340.00) 801472004 Soft-close seat £105.81 (£127.00) 801470004 Standard seat £80.08 (£97.00)









**Debba Round Rimless** 













801992004 Soft-close seat £98.82 (£119.00) 801990004 Standard Seat £56.77 (£68.00)

34699L000 WC pan £305.87 (£367.00)

#### Wall-hung WCs

#### Meridian-N



346247000 WC pan £527.94 (£634.00) 8012A2004 Soft-close seat £127.45 (£153.00) 8012A0004 Standard seat £94.36 (£113.00)



#### **Meridian-N Compact**

346998000 WC pan £236.77 (£284.00)

801B2200B Soft-close seat £98.82 (£119.00)

801B2000B Standard seat £56.77 (£68.00)



346248000 WC pan £502.76 (£603.00) 8012AC004 Soft-close seat £127.45 (£153.00) 8012AB004 Standard seat £94.36 (£113.00)

#### Happening



346567000 WC pan £494.94 (£594.00) 801562004 Soft-close seat £148.17 (£178.00)

#### **Dama-N Compact**



346788000 WC pan £487.99 (£586.00) 80178C004 Soft-close seat £126.61 (£152.00) 80178B004 Standard seat £105.50 (£127.00)



# Wall-hung WCs









Note: WC height dimensions state the recommended installation height. Where applicable, height dimensions for the WC pans do not include the seat dimensions. Due to manufacturing processes all dimensions are approximate. Dimensions in mm.

#### Wall-hung WCs

#### Senso



346517000 WC pan £439.95 (£528.00) 801512004 Soft-close seat £119.82 (£144.00) 801511004 Standard seat £96.17 (£115.00)

#### The Gap







346477000 WC pan £350.34 (£420.00) 801472004 Soft-close seat £105.81 (£127.00) 801470004 Standard seat £80.08 (£96.00)

#### Nexo



346640000 WC pan £319.71 (£384.00) 80164B004 Soft-close seat £98.98 (£119.00) 801640004 Standard seat £76.12 (£91.00)

#### Debba



346997000 WC pan £236.77 (£284.00) 801992004 Soft-close seat £98.82 (£119.00) 801990004 Standard seat £56.77 (£68.00)

#### Laura



34630300\$ WC pan £213.71 (£256.00) 8013\$C005 Soft-close seat £80.70 (£97.00) 8013U0004 Standard seat £46.36 (£56.00)

#### Access





346237000 WC pan £347.07 (£416.00) 80123A004 Standard seat £90.26 (£108.00) 80123D004 Open ring seat (no cover) £83.28 (£100.00)





# **Back-to-wall WCs**









Due to manufacturing processes all dimensions are approximate. Dimensions in mm. Where applicable, height dimensions for the WC pan do not include the seat dimensions and wall-hung WCs include the recommended installation height.

# Comfort height

Designed to sit higher than a standard WC pan with a raised height of 480mm to the top of the seat. Comfort height pans enhance well-being providing a solution for users who may suffer from back or joint problems, or may benefit from the use of a raised height pan without the need of a full DOC M accessible WC.

Available in two popular collections with distinct different designs, Meridian-N and The Gap provide comfort, not compromising on style.



#### Comfort Height WCs

#### Meridian-N Comfort Height



34724C00U WC pan £391.97 (£470.00) 8012A2004 Soft-close seat £127.45 (£153.00) 8012A0004 Standard seat £94.36 (£113.00)

#### The Gap Comfort Height



**34747C00U** WC pan £283.22 (£340.00) **801472004** Soft-close seat £105.81 (£127.00) **801470004** Standard seat £80.08 (£96.00)

# 2514 910

#### Back-to-wall WCs

#### Happening



347567000 WC pan £477.30 (£573.00) 801562004 Soft-close seat £148.17 (£178.00)

#### Happening Kids'



347115000 WC pan £219.98 (£264.00) 801116004 Seat (white) £65.98 (£79.00) 801116714 Seat (yellow) £65.98 (£79.00)

# 61.00



#### Meridian-N



347247000 WC pan £354.07 (£425.00) 8012A2004 Soft-close seat £127.45 (£153.00) 8012A0004 Standard seat £94.36 (£113.00)

#### Dama-N



347787000 WC pan £290.16 (£348.00) 801782004 Soft-close seat £126.61 (£152.00) 801780004 Standard seat £105.50 (£127.00)







# **Back-to-wall WCs**









Due to manufacturing processes all dimensions are approximate. Dimensions in mm. Where applicable, height dimensions for the WC pan do not include the seat dimensions and wallhung WCs include the recommended installation height.

#### Back-to-wall WCs

#### Senso



347517000 WC pan £280.58 (£337.00) 801512004 Soft-close seat £119.82 (£144.00) 801511004 Standard seat £96.17 (£115.00)

#### The Gap



347477000 WC pan £240.22 (£288.00) 801472004 Soft-close seat £105.81 (£127.00) 801470004 Standard seat £80.08 (£96.00)





Nexo



347615000 WC pan £228.38 (£274.00) 80164B004 Soft-close seat £98.98 (£119.00)

#### Debba



347996000 WC pan £220.91 (£265.00) 801992004 Soft-close seat £98.82 (£119.00) 801990004 Standard seat £56.77 (£68.00)

801640004 Standard seat £76.12 (£91.00)

#### Laura



347396000 WC pan £199.28 (£239.00) 8013SC005 Soft-close seat £80.70 (£97.00) 8013U0004 Standard seat £46.36 (£56.00)



# #2 Choose your installation system

Installation systems for wall-hung WCs



A wall-hung WC requires an installation system which includes a concealed cistern and supporting steel frame, each installation system is capable of holding up to 400KG of weight.

Standard Bathroom Solution



**Duplo WC** 890090020

See page 17

Compact
Bathroom Solution



Duplo WC Compact 890080020

See page 18



Basic WC Compact

890080110 Solid wall installation only See page 18

#### Under-window Bathroom Solution



**Duplo WC L 890121010** 820mm high See page 19

# Concealed cisterns for back-to-wall WCs



A back-to-wall WC requires a concealed cistern only as the WC does not require any additional support when installed on the floor.

#### Standard/compact Bathroom Solution



#### **Basic Tank Compact**

#### 890080200

For standard and compact bathroom spaces See page 20

# Under-window Bathroom Solution





#### Basic Tank LH

#### 890121201

910-980mm high - adjustable inlet pipe See page 20

#### Basic Tank L

#### 890121200

820mm high - fixed inlet pipe See page 21

# **Installation systems**

Key features



# **Installation systems**

# Compatible with wall-hung WCs

#### **Duplo WC**

890090020 £198.25 (£238.00)

#### Solution for standard bathroom spaces

- Suitable for solid or stud wall installation
- Includes 90-110mm waste adapter for floor exit
- 1/2" water supply connection
- Minimum installation depth of 140mm
- Pan fixing points of 180mm only
- Insulated cistern
- Adjustable feet 0-200mm
- Suitable working pressure 0.1-10 bar

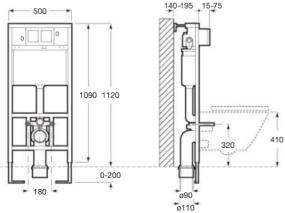
#### 110mm horizontal waste

892028000

£6.44 (£8.00)

To be used when installing the waste horizontally





# **Installation systems**

# Compatible with wall-hung WCs

#### **Duplo WC Compact**

890080020 £198.25 (£238.00)

#### Solution for compact bathroom spaces

- Suitable for solid or stud wall installation
- Includes 90-110mm waste adapter for floor exit
- ½" water supply connection
- Minimum installation depth of 90mm
- Pan fixing points of 180mm or 230mm
- Insulated cistern
- Adjustable feet 0-120mm
- Suitable working pressure 0.1-10 bar
- Waste pipe cannot be turned left or right

#### 110mm horizontal waste

892028000 £6.44 (£8.00)

To be used when installing the waste horizontally



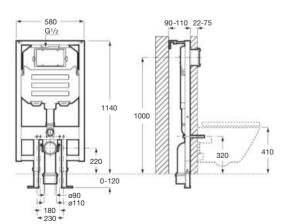












#### **Basic WC Compact**

890080110 £169.94 (£204.00)

#### Solution for compact bathroom spaces

- Suitable for solid wall installation only
- Includes 110mm floor exit waste
- 1/2" water supply connection
- Minimum installation depth of 78mm
- Pan fixing points of 180mm or 230mm
- Insulated cistern
- Suitable working pressure 0.1-10 bar

#### 110mm horizontal waste

892028000 £6.44 (£8.00)

To be used when installing the waste horizontally













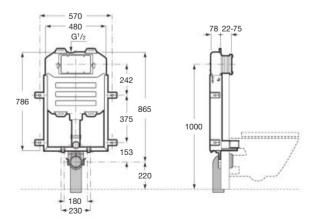






























10 years frame guarantee



Easy maintenance







#### Duplo WC L (under window - 820mm) 890121010 £198.25 (£238.00)

#### Solution for bathroom spaces with height restrictions

- Suitable for solid or stud wall installation
- Includes 90-110mm waste adapter for floor exit
- 1/2" water supply connection
- Operating panel can be installed at the front or on top of the cistern
- Minimum installation depth of 167mm
- Pan fixing points of 180mm or 230mm
- Insulated cistern
- Adjustable feet 0-200mm
- Suitable working pressure 0.1-10 bar

#### 110mm horizontal waste

892028000

£6.44 (£8.00)

To be used when installing the waste horizontally



















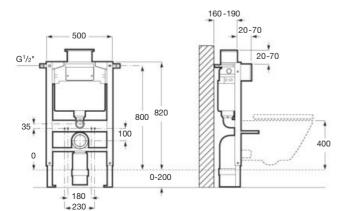












# Installation system quick finder

#### Standard bathroom solutions



**Duplo WC** 890090020

#### Compact bathroom solutions



**Duplo WC Compact** 890080020



**Basic WC Compact** 890080110 For solid brick wall installation only

#### Under-window bathroom solution



Duplo WC L 890121010

# Concealed cisterns

# Compatible with back-to-wall WCs<sub>20</sub>

-200

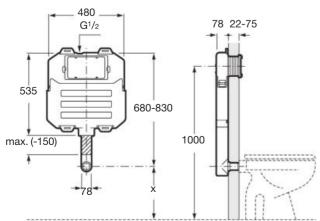
180

570 480 -75 **Basic Tank Compact** /<sub>2</sub> 890080200 £96.30 (£116.00)

#### Solution for standard and compact bathroom spaces

- Suitable for solid or stud wall installation
- 1/2" water supply connection
- Minimum-igetallation depth of 78mm
- Insulated cistern
- Suitable working pressure 0.1-10 bar 75
- Adjustable inlet pipe of up to 150mm



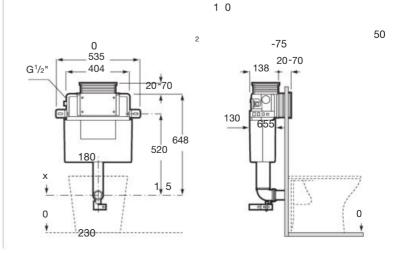


Basic Tank LH (under window - 910-980mm with adjustable pipe)
890121201 £130.28 (£156.00)
Solution for bathroom spaces with height restrictions

1 20

- Suitable for stud or solid wall installation
- Operating panel can be installed at the front or on top of the cistern
- 1/2" water supply connection
- Minimum installation depth of 158mm
- Insulated cistern
- Suitable working pressure 0.1-10 bar
- Adjustable inlet pipe of up to 70mm





1

Please see page 11-12 for compatible back-to-wall pans, and pages 22-26 for compatible operating panels





#### Basic Tank L (under window - 820mm)

890121200 £130.28 (£156.00)

#### Solution for bathroom spaces with height restrictions

- Suitable for solid or stud wall installation
- 1/2" water supply connection
- Operating panel can be installed at the front or on top of the cistern
- Minimum installation depth of 158mm
- Insulated cistern
- Suitable working pressure 0.1-10 bar
- Fixed inlet pipe



# G<sup>1</sup>/<sub>2</sub>" 404 20-70 138 20

1 5-

# Concealed cistern quick finder

#### Standard/compact bathroom solution



Basic Tank Compact 890080200

#### Under-window bathroom solutions



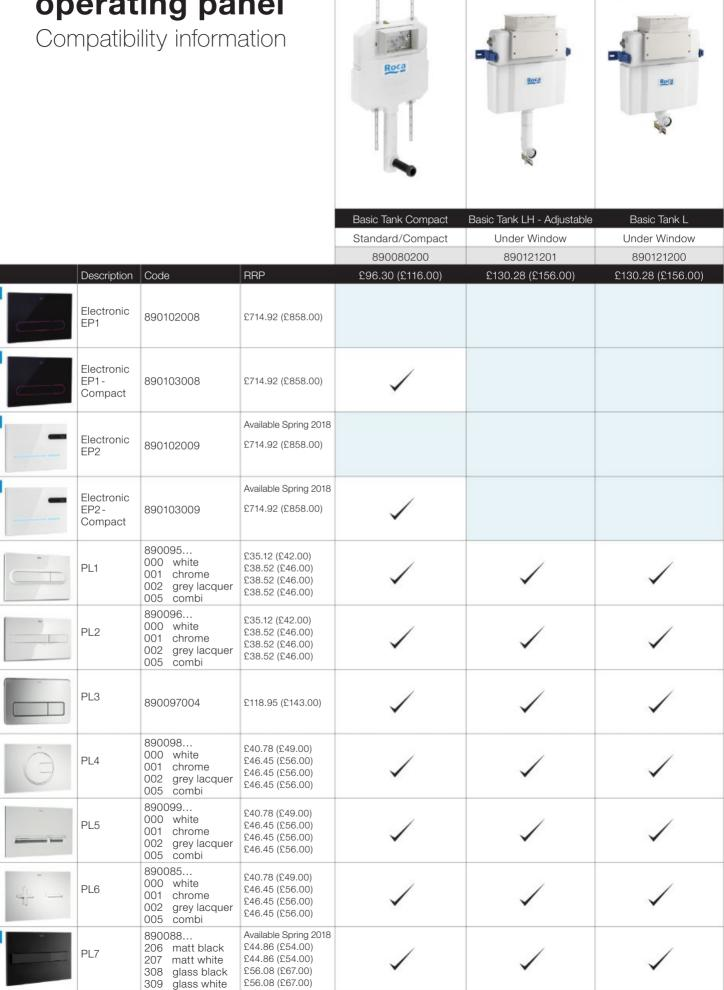
# **Basic Tank LH**890121201 910-980mm high - adjustable inlet pipe

Basic Tank L

890121200

820mm high - fixed inlet pipe

# #3 Choose your operating panel



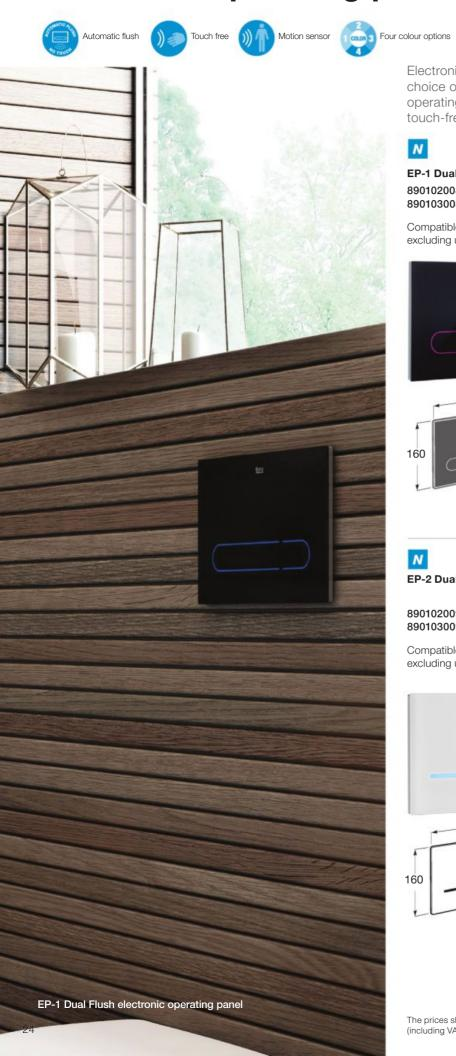
CISTERNS FOR BACK-TO-WALL WCs

N

N

	INSTALLATION SYSTEMS	FOR WALL-HUNG WC'S	
Duplo WC Standard 890090020	Duplo WC Compact Compact 890080020	Basic WC Compact Compact 890080110	Duplo WC L Under Window 890121010
£198.25 (£238.00)	£198.25 (£238.00)	£169.94 (£204.00)	£198.25 (£238.00)
<b>✓</b>			
	✓	1	
✓			
	✓	1	
✓	✓	/	/
/	✓	1	/
~	<b>✓</b>	✓	<b>✓</b>
/	/	/	/
/	/	/	/
<b>✓</b>	/	/	<b>✓</b>
<b>✓</b>	✓	<b>✓</b>	<b>✓</b>

# **Electronic operating panels**





Electronic operating panels can be personalised with the choice of four different LED colour finishes and various operating functions, such as auto-flush, pre-flush and touch-free flush options.



#### **EP-1 Dual Flush**

890102008 Standard £714.92 (£858.00) 890103008 Compact £714.92 (£858.00)

Compatible with all installation systems and concealed cisterns excluding under-window options

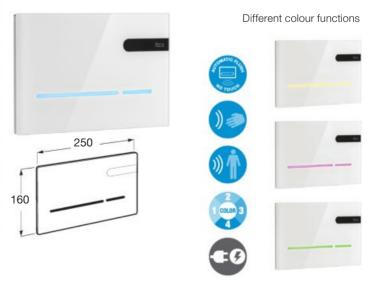




EP-2 Dual Flush - Available Spring 2018

890102009 Standard £714.92 (£858.00) 890103009 Compact £714.92 (£858.00)

Compatible with all installation systems and concealed cisterns excluding under-window options

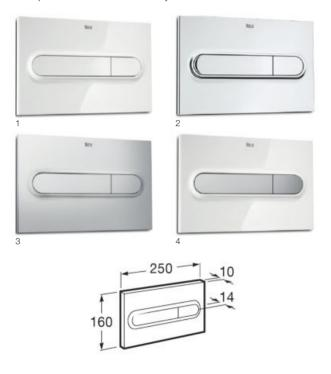


# Standard operating panels

#### **PL1 Dual Flush**

890095000 White (1) £35.12 (£42.00) 890095001 Chrome (2) £38.52 (£46.00) 890095002 Grey lacquer (3) £38.52 (£46.00) 890095005 Combi (White/Grey) (4) £38.52 (£46.00)

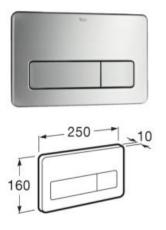
Compatible with all installation systems and concealed cisterns



#### **PL3 Dual Flush**

890097004 Anti-vandal plate stainless steel £118.95 (£143.00)

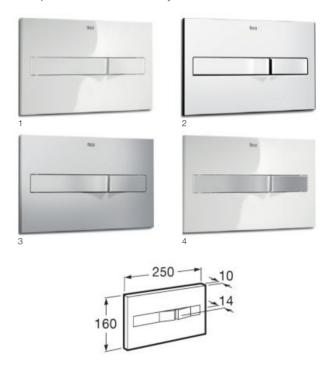
Compatible with all installation systems and concealed cisterns



#### **PL2 Dual Flush**

890096000 White (1) £35.12 (£42.00) 890096001 Chrome (2) £38.52 (£46.00) 890096002 Grey lacquer (3) £38.52 (£46.00) 890096005 Combi (White/Grey) (4) £38.52 (£46.00)

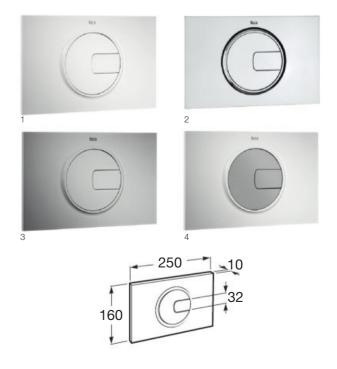
Compatible with all installation systems and concealed cisterns



#### **PL4 Dual Flush**

890098000 White (1) £40.78 (£49.00) 890098001 Chrome (2) £46.45 (£56.00) 890098002 Grey lacquer (3) £46.45 (£56.00) 890098005 Combi (White/Grey) (4) £46.45 (£56.00)

Compatible with all installation systems and concealed cisterns




# Standard operating panels

#### **PL5 Dual Flush**

890099000 White (1) £40.78 (£49.00) 890099001 Chrome (2) £46.45 (£56.00) 890099002 Grey lacquer (3) £46.45 (£56.00) 890099005 Combi (White/Grey) (4) £46.45 (£56.00)

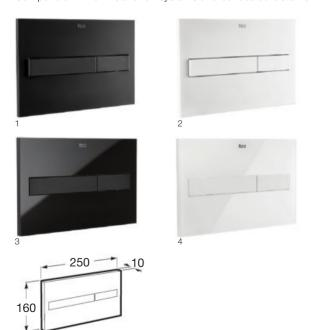
Compatible with all installation systems and concealed cisterns



#### PL7 Dual Flush - Available Spring 2018

890088206 Matt black (1) £44.86 (£54.00) 890088207 Matt white (2) £44.86 (£54.00) 890088308 Black with glass finish (3) £56.08 (£67.00) 890088309 White with glass finish (4) £56.08 (£67.00)

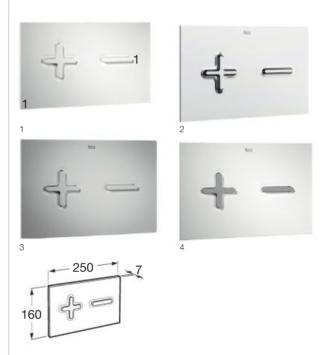
Compatible with all installation systems and concealed cisterns



#### **PL6 Dual Flush**

890085000 White (1) £40.78 (£49.00) 890085001 Chrome (2) £46.45 (£56.00) 890085002 Grey lacquer (3) £46.45 (£56.00) 890085005 Combi (White/Grey) (4) £46.45 (£56.00)

Compatible with all installation systems and concealed cisterns



26

# **Additional installation systems**

0-1 5 18 **Duplo Bidet Duplo Washbasin Basic Frame** 890091200 £228.61 (£274.00) 890093000 £228.61 (£274.00) 822091001 Designed to hold wall-hung bidets Minimum installation depth of 130mm Maximum weight load of 150KG Minimum installation depth of 80mm wall-hung solution Suitable for solid or stud wall installation Suitable for solid orostuglywall installation Adjustable leg supports 0-200mm Adjustable leg supports 0-200mm wall-hung bidets Fixing points of 180mm and 230mm 50 Height ang width adjustable fixing points for precise installation is 40mm 500 1120 130-195 22-7 **Basic Bidet** 890091100 £163.93 (£197.00) Silent In-Wall Suitable for wall-hung bidets 1090 1120 890063000 £16.99 (£20.00) Installation depth required of 120mm Suitable for solid brick wall installation only Fixing points of 180mm and 230mm 0 0-200 of 180mm or 230mm 80 22 75 50 420 68 -8 **-**230 **-**180 52 18<sup>390</sup> 000 ma .(1) 35

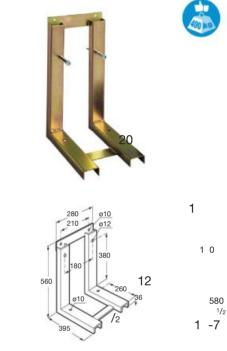
#### £151.05 (£181.00) 1

- Compatible with concealed cisterns without frames providing an additional
- To be used with wall-hung WCs or
- Pan fixing points of 180mm only
- <sup>20</sup>Minimum installation depth for wall and floor

0

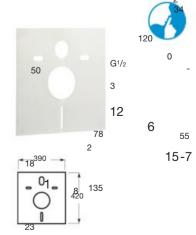
1/

Suitable for solid or studded wall installation



Sound insulation mat suitable for all Roca wall-hung WCs and bidets

- Reduces noise levels caused by sold structures in mechanisms
- Compatibile with pans featuring fixing points





Samson Road, Hermitage Ind. Estate, Coalville, Leicestershire, LE67 3FP Tel: 01530 830 080 Fax: 01530 830 010 www.uk.roca.com

Roca Ireland
Unit 628A, Jordanstown Avenue,
Greenogue Industrial Estate,
Rathcoole,
County Dublin
Telephone: (01) 401 9340